

ACTIVE THREAT

BLEEDING CONTROL

2016-17 Regional Project

INDEX

Background1
Deployment Kits
Individual Kit Contents
Individual Items:
Top Zipper
Rear Zipper
Left Side
Right Side
Front Zipper
Inside Rear
Inside Main
Inside Front
Front
Within tub (outside kit) 8
Training Aides
Chitogauze XR Pro
Dyna-Stopper
Emergency Bandage
HALO Vent
Patient Mover
SAM XT Tourniquet
Conclusion

Respond To:

- X 523 Dell Street Bellefonte, PA 16823
- 713 Bridge St., Suite 18Selinsgrove, PA 17870

Background



Phone: (814) 355-1474 or (570) 473-7834 Fax: (814) 355-5149 Web: www.smemsc.org

Council recognized Regional EMS Agencies need for increased availability to mass casualty supplies in planning for and responding to a mass casualty event – natural or man-made; accidental or intentional.

Outcomes based research from the last several mass trauma events (most being mass shooting situations) have shown that the greatest survival rates are experienced when "STOP THE BLEED" is priority #2 (right behind scene safety).

Using funds available through Seven Mountains EMS Council's 2016-17 grant with the PA Department of Health, Bureau of EMS; Council initiated a program whereby bleeding control supplies could be made available throughout the Region to supplement local supplies during organized events that could potentially overwhelm the local EMS system.

Following is an overview of the program and kits that are available throughout the Region. Comments and suggestions are welcome.

-- PLEASE NOTE --

FOR THIS PROGRAM TO BE BENEFITIAL...COUNCIL CONSIDERS STAFF EDUCATION & FAMILIARIZATION WITH THE SPECIFIC EQUIPMENT AND SUPPLIES FOUND WITHIN THE KIT AS A <u>MANDATORY REQUIREMENT</u> FOR PARTICIPATION IN THIS PROGRAM.

EQUIPMENT FAMILIARIZATION (THROUGH IN-SERVICE TRAINING) IS REQUIRED FOR ALL PERSONNEL BEING DEPLOYED WITH THESE KITS. DON'T ALLOW THE FIRST TIME YOU TRY TO USE AN "EMERGENCY BANDAGE" BE IN THE MIDDLE OF CHAOS.

CENTRAL PENNSYLVANIA'S EMS COUNCIL



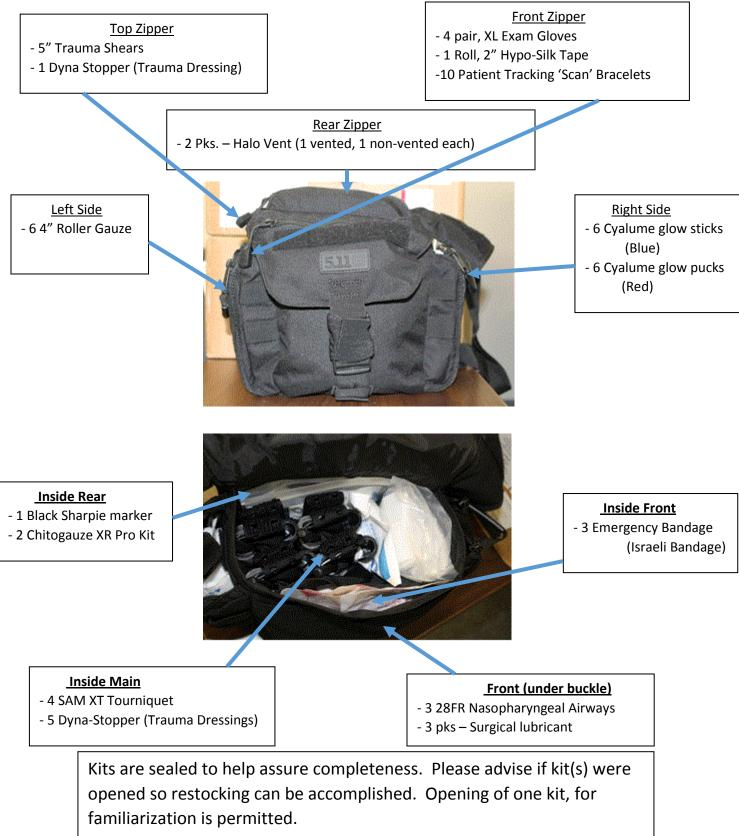
Active Threat/Bleeding Control Supplies

Bleeding control kits will be deployed in quantities of 6 within a plastic container. Along the back of the container are 6 Patient Movers – available if needed. Also within that container, you will find a small Tupperware container with this manual & training supplies/videos.



Kit Contents - less training supplies

Personal Kit Contents



Individual Items:

Top Zipper:



Bandage Shears



Dyna-Stopper





HALO Vent



Opened to show contents

Left Side:



Roller Gauze

Right Side:



Glow Stick - Blue



Glow Puck - Red (2 each)

Exam Gloves - Tape



Stat Bands

Front Zipper:

Inside Rear:



Curaplex Chitogauze Kit







Sharpie

Inside Main





SAM XT Tourniquet

Dyna-Stopper

Inside Front:



The Emergency Bandage



Emergency Bandage - unwrapped



Emergency Bandage - Top View



Emergency Bandage - Pt. Contact Side

Front:



Nasopharyngeal Airway & Lubricant

Within tub (outside kit):



Patient Mover

Training Aides

Videos are available on the Program CD. These are not intended to represent current Commonwealth Protocol and/or appropriate patient care. They are just a representation of appropriate field use of the products according to their manufacturer.

Always follow local protocol when treating a patient.

Chitogauze XR Pro


- Training product available within tub*.
- Video's on CD
 - o HemoCon ChitoGauze
 - Wound Packing
 - Prometheus ChitoGauze XR Pro*
 - Tourniquet or Wound Packing



*Training kits have "TRAINING" Dressings. Different manufacturer but same concept for usage.

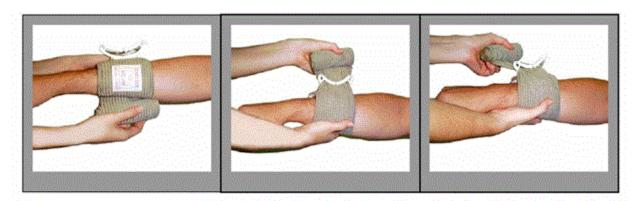
Dyna-Stopper

• Training product available within tub.



Emergency Bandage

- Training product available within tub.
- Video's on CD
 - The Emergency Bandage*



1 Place pad on wound & wrap the elastic bandage around limb or body part

2 Insert elastic bandage into 3 Tighten elastic bandage pressure bar



4 Pull back – forcing pressure bar down onto pad



5 Wrap elastic bandage tightly over pressure bar and wrap over all edges of pad



6 Secure hooking ends of closure bar into elastic bandage



HALO Vent


- Video's on CD
 - o HALO Chest Seal
 - o HALO Seals
 - HALO Vent Instructional Video*



Patient Mover

• Minimum 4 people required for safe use.





SAM XT Tourniquet

- Training product available within tub.
- Video's on CD
 - o SAM XT Extremity Tourniquet
 - SAM XT Training High & Tight Application
 - o SAM XT Training Partner Aid, Upper Extremity
 - o SAM XT Extremity Tourniquet_Sam XT in Action
 - o CTS Video



SAM XT Extremity Tourniquet

INSTRUCTIONS FOR USE



sammedical.com

We at Seven Mountains hope that these kits are never used!! Hopefully you consider them a complement to the EMS supplies currently available throughout the Region and a benefit you your agency during event planning & staffing. They were designed to provide you with the equipment required to initiate your immediate, life-saving care – STOPPING THE BLEED – while compact and light enough to not overburden our providers or get in the way of other essential care. Again, your comments & suggestions are welcomed. Stay Safe and Thank You for all you do!!

